#### Pupil Attitudes overview

PASS helps identify fragile learners and uncovers hidden barriers to learning.



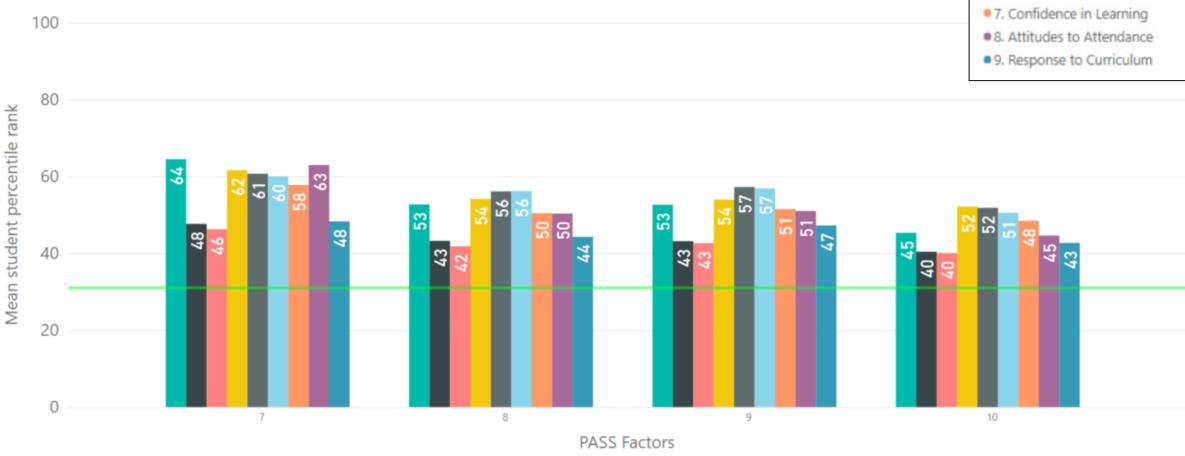
#### The PASS factors

Factor 1 – Feelings about school	Measuring students' sense of well-being, safety and comfort in school.
Factor 2 – Perceived learning capability	Measures students' views of how positive and successful they feel in their specific capabilities as learners.
Factor 3 – Self-regard as a learner	Measures the impact of their learning on their concept of self more generally.
Factor 4 – Preparedness for learning	Measures students' perceptions of their behaviour and attitude in learning situations (including metacognitive skills).
Factor 5 – Attitudes to teachers	Measures students' perceptions of their relationships with teachers.
Factor 6 – General work ethic	Measures students' attitudes and responses to work in general.
Factor 7 – Confidence in learning	Measures students' confidence in approaching and dealing with learning and perseverance when presented with challenging tasks, and includes associated feelings such as a 'high' anxiety element.
Factor 8 – Attitudes to attendance	Measures students' attitudes to attendance at school.
Factor 9 – Response to curriculum demands	Measures students' perceptions of the appropriateness of the level of difficulty of work they are asked to complete.



## PASS Autumn 2020 by year group

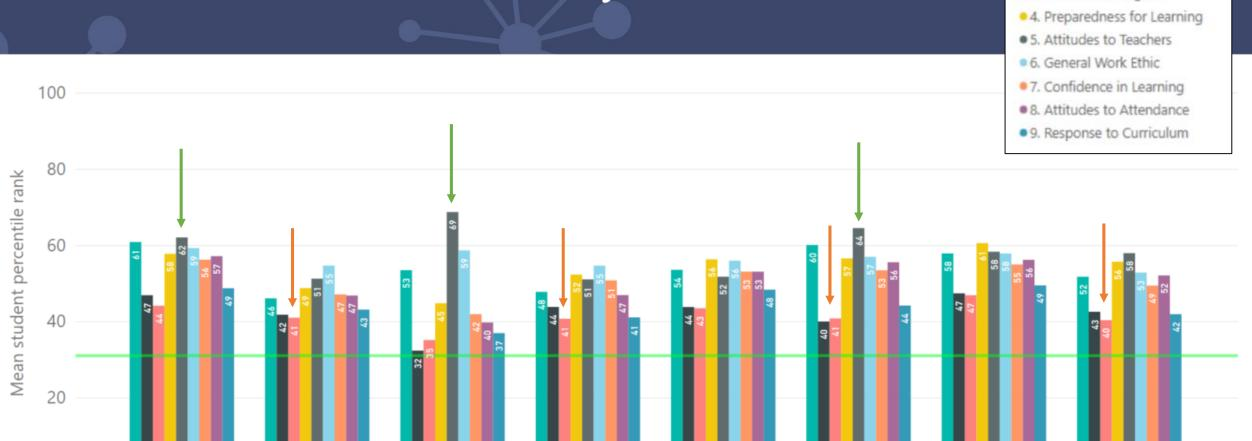






### PASS Autumn 2020 by school

**Educational Diversity** 



PASS Factors

1. Feelings About School

3. Learner Self Regard

2. Perceived Learning Capability

Unity Academy

**PASS Factors** 

Montgomery Academy

South Shore Academy

St Mary's Catholic Academy

Highfield Leadership

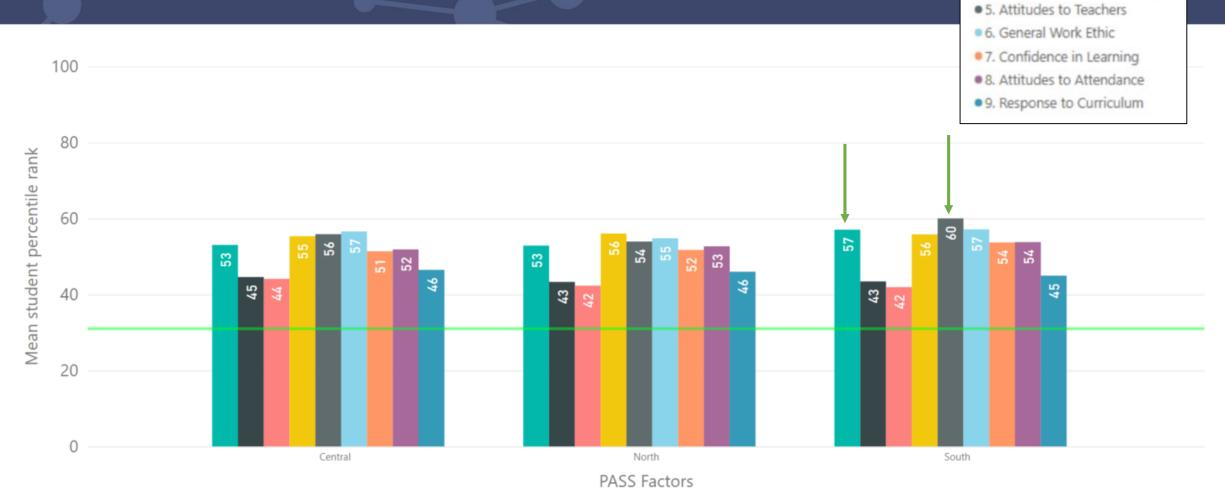
Academy



Armfield Academy

Aspire Academy

#### PASS Autumn 2020 by region



PASS Factors

1. Feelings About School

• 3. Learner Self Regard

2. Perceived Learning Capability

4. Preparedness for Learning



#### PASS - Class of 2024 (current Yr8)

#### PASS Factors

- 1. Feelings About School
- 2. Perceived Learning Capability
- 3. Learner Self Regard
- 4. Preparedness for Learning
- 5. Attitudes to Teachers
- 6. General Work Ethic
- 7. Confidence in Learning
- 8. Attitudes to Attendance
- 9. Response to Curriculum

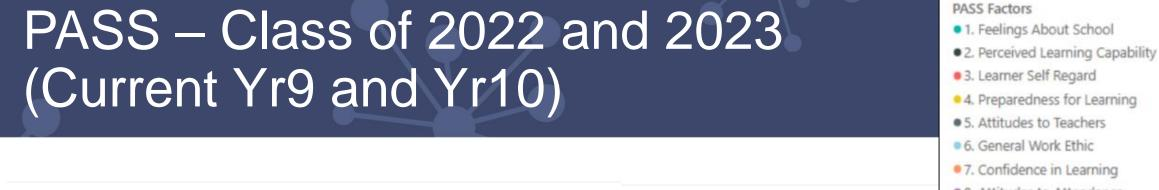


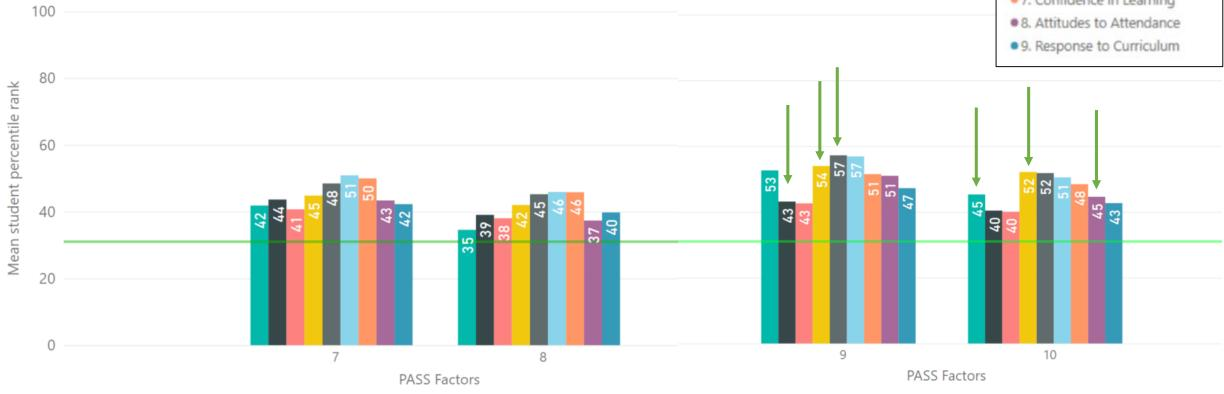
Year 7 in Autumn 2019 (1285 students)

Year 8 in Autumn 2020 (1049 students)



# PASS – Class of 2022 and 2023





Year 7 and 8 in summer 2019 (2348 students)

Year 9 and 10 in Autumn 2020 (1728 students)



#### PASS – key observations

- All average scores across every school and year group are above the 31<sup>st</sup> percentile, which equates to high satisfaction with pupil's school experience.
- Year 7 show more positive attitudes than Year 8 10. This is to be expected.
- Average scores across the three regions are very similar.
- The current Year 8 have seen a decrease in their scores since they were Year 7. This is to be expected.
- However, the current Year 9 and 10 have both seen increases in their scores since their testing window in summer 2019.

